SOFT - CLOSING

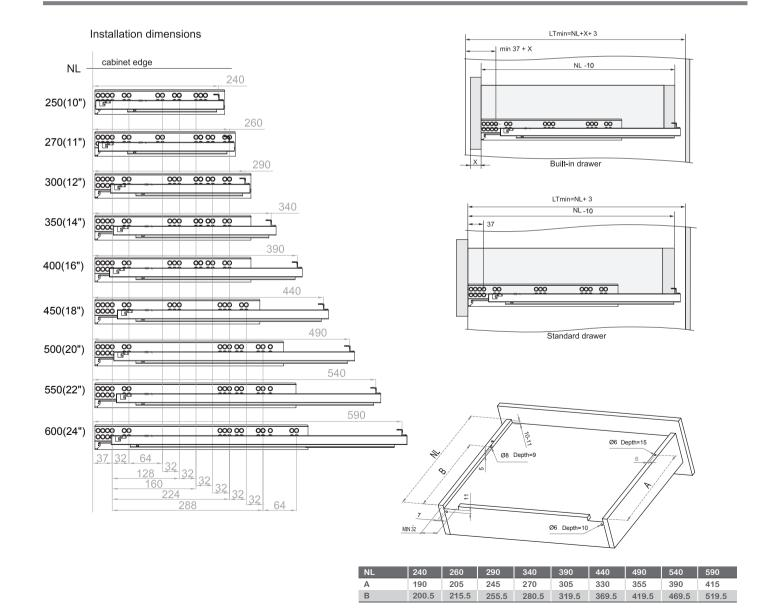


Full-extension undermount drawer slide (with bolt locking) - RM721

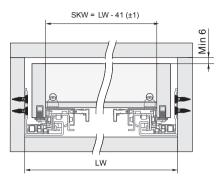
Technical specifications:

- Main material: Galvanized steel.
- Max loading capacity: 30kg.
- Life quarantee: 50,000 cycles.
- Thickness of board: ≤16mm.
- Adjustable opening and closing strength: +25%
- Full extension, bolt front fixing, easy height adjustment, make an economical solution for industry.
- Supeior sliding stability.
- Easy and safe mounting and disamounting for drawers.
- · Undermount drawer slide support quick installation and disassembly.
- Opening and closing strength can be adjusted with eccentric screw on the damper.



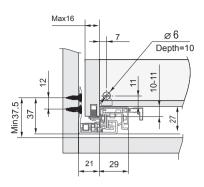


Full-extension undermount drawer slide(with bolt locking)

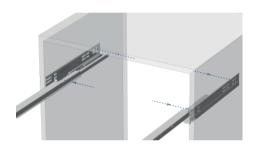


LW - Cabinet inner width

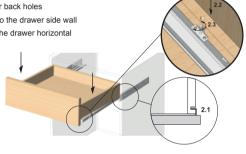
SKW - Drawer inner width(≤16mm drawer side thickness)



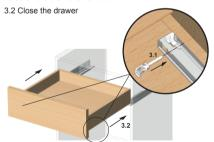
1. Install the slides on the cabinet



- 2. Set the drawer on the slides
 - 2.1 Insert the slide hook into the drawer back holes
 - 2.2 Insert the slide adjustable screw into the drawer side wall
 - 2.3 Adjust the left/right screw to make the drawer horizontal



- 3. Fixing the drawer and slides
 - 3.1 insert the left/right plastic bolts into the pre-drilled holes on the drawer side walls



4. Adjustable opening and closing mechanism:

When the drawer takes more than 20kg.

When the drawer takes more than 20kg, adjust the eccentric screw on the damper, max 25% more strength will be applied, so that make the movement smooth.



- 5. disassembly of the drawer
- 5.1 take out the plastic bolt to seperate the drawer from the slides
- 5.2 take up the drawer

